
22 Series Valves

UHP Fluoropolymer Valves 1" and 1-1/4"



New! Ultra High Purity 22 Series Valves

These new ultra clean manual and pneumatic valves offer increased flow and provide better seat sealing for enhanced leak-free performance and greater safety. They are designed to deliver the highest flow in the smallest package available.

Computational Fluid Dynamics software was utilized to maximize the flow through these valves. The 22 Series Valve is best suited for UHP chemicals, acids, plating, and slurry.



Contact Information:

Parker Hannifin Corporation **Veriflo Division** 250 Canal Blvd Richmond, California 94804

phone 510 235 9590 fax 510 232 7396 veriflo.sales@parker.com

www.parker.com/veriflo Mobile App: m.parker.com/veriflo

Product Features:

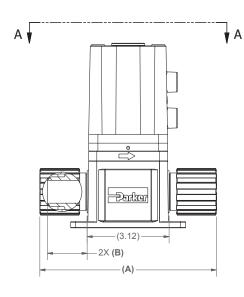
- Delivers high cycle life in acids and slurry with reduced maintenance
- Compact footprint with a true lock-out, tag-out design
- Optimized slurry design for maximum cycle life
- Dual point seal for slurry (patent pending)

- Smooth bore, and fully swept path minimize particle entrapment areas
- High flow in small package
- 100% leak tested
- Meets SEMI-F57-0301 standards

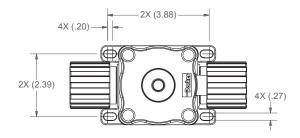


22 Series Valves 1" and 1-1/4"

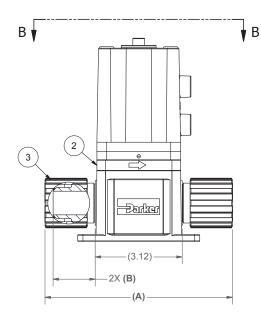
Dimensional Drawings

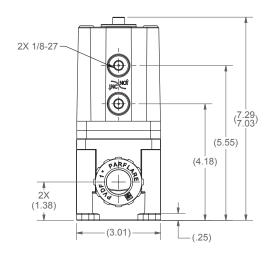


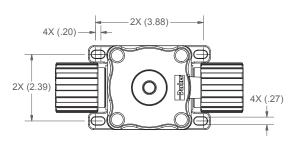
2X 1/8-27 —		(7.29) (7.03)
2X (1.38)	(3.01)	(4.18) (4.18) (4.25)



Connection	Α	В
1" Flare	6.72	1.51
1 1/4" Flare	7.44	1.87
1" S300	6.50	1.06
1 1/4" S300	8.02	1.50







22 Series Valves 1" and 1-1/4"

Ordering Information

Build a 22 Series valve by replacing the numbered symbols with an option from the corresponding tables below.

Finished: PV2216VP1FL16FL16V

1 Base Model

Sample:

PV22 = Pneumatic valve MV22 = Manual valve

Valve Size 16 = 1"

 $\langle 3 \rangle$ Valve Trim Material

V = PVDF PolyVinylidene-Fluoride

 \langle 4 \rangle Valve Housing Actuator Style

P = Pipe 1/8-27 FNPT T = Multi-turn

S = Multi-turn panel nut

5 Valve Style

0 = 2-way manual valve 1 = Normally Closed 2 = Normally Open

 $\langle 6 \rangle$ Inlet End Style

B = Fusebond FL = Parflare SP = S300

7 Inlet End Size

16 = 1" 20 = 1-1/4" \langle 8 \rangle Outlet End Style

B = Fusebond FL = Parflare SP = S300

 $\langle 9 \rangle$ Outlet End Size

16 = 1" 20 = 1-1/4"

10 Nut Material

V = PVDFT = PFA

C = Clicker ring only for S300

S = S300

22 Series Valves 1" and 1-1/4"

Specifications

Materials of Construction		
Wetted		
Body	PFA	
Diaphragm	Modified PTFE	
Non-wetted		
Housing, Lever	PVDF	
Spring	SS, Fluoropolymer coated	
Screws	SS	
Operating Conditions		
(Operating limits based upon pressure applied at inlet port.)		
Maximum Pressure	100 psig forward / 80 psig backward	
Minimum Pressure	Vacuum	
Actuation Pressure	60 to100 psig	
Media Temperature	0° to 100°C/32° to 212°F	
Storage Temperature	-40° to 65°C/-40° to 150°F	
Environment Temp	0°F to 120°F	

Functional Performance		
Proof Pressure	120 psig	
Burst Pressure	200 psig	
Flow Capacity		
1" Flare	11.8	
1-1/4" Flare	12.9	
Leak Rate		
Internal	No bubbles 30 sec, N ₂ gas	
External	Bubble tight	

OFFER OF SALE:

The items described in this document are hereby offered for sale by Parker-Hannifin Corporation, its subsidiaries or its authorized distributors. This offer and its acceptance are governed by the provisions stated in the detailed "Offer of Sale" elsewhere in this document or available at www.parker.com/veriflo



WARNING USER RESPONSIBILITY

FAILURE OR IMPROPER SELECTION OR IMPROPER USE OF THE PRODUCTS DESCRIBED HEREIN OR RELATED ITEMS CAN CAUSE DEATH, PERSONAL INJURY AND PROPERTY DAMAGE. THIS DOCUMENT IS FOR REFERENCE ONLY. PLEASE CONSULT FACTORY FOR LATEST PRODUCT DRAWINGS AND SPECIFICATIONS

This document and other information from Parker-Hannifin Corporation, its subsidiaries and authorized distributors provide product or system options for further investigation by users having technical expertise.

The user, through its own analysis and testing, is solely responsible for making the final selection of the system and components and assuring that all performance, endurance, maintenance, safety and warning requirements of the application are met. The user must analyze all aspects of the application, follow applicable industry standards, and follow the information concerning the product in the current product catalog and in any other materials provided from Parker or its subsidiaries or authorized distributors.

To the extent that Parker or its subsidiaries or authorized distributors provide component or system options based upon data or specifications provided by the user, the user is responsible for determining that such data and specifications are suitable and sufficient for all applications and reasonably foreseeable uses of the components or systems.

The products described herein, including without limitation, product features, specifications, designs, availability and pricing are subject to change by Parker Hannifin Corp and it's subsidiaries at any time without notice.

Proposition 65 Warning: This product contains chemicals known to the state of California to cause cancer or birth defects or other reproductive harm.

© 2016 Parker Hannifin Corporation



